Micro-Scan

Microprocessor Control for Materials Handling Systems





Micro-Scan

Introduction

The Micro-Scan series takes full control of materials handling requirements and enables automatic control of conveying of raw materials up to 8 stations.

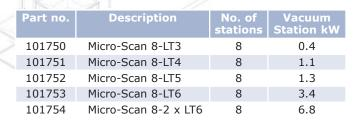
The control system is supplied in electrical cabinet and enables great visual appearance of the features.

The Micro-Scan Series offers...

- Microprocessor control with LED status panel.
- 3 phase channel blower suited for nonstop operation.
- Standard vacuum station from 0.4 kW
- Easy to use, no need for special training.
- Prepared for optional proportioning valve.
- Comprehensive 3 year warranty, excl. wear parts.

Control

A user-friendly microprocessor control shows the current operation status of the system. The Micro-Scan uses pictograms and LED's for simple navigation in menus and easy overview of status. Suction time, line cleaning time for optional line cleaning valve is easily set in control display.




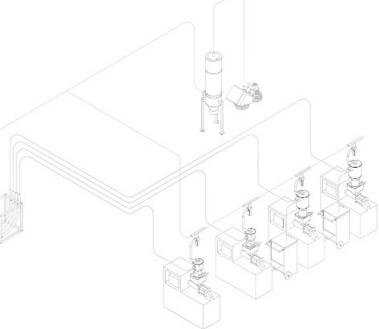
Description	Dimensions
Micro-Scan 8 LT3-LT6	L 300 x W 300 x D 200 mm
Micro-Scan 8 2 x LT6	L 400 x W 400 x D 200 mm

All measurements are in mm.

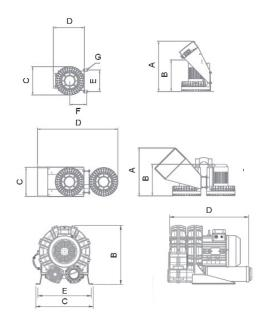
Vacuum blowers

The Labotek Micro-Scan comprises vacuum blower(s) installed as either single, double or even larger executions, depending on application, in order to maintain a deep vacuum at lowest possible airspeed, achieving gentle conditions for the polymer being conveyed. The blowers are maintenance free and operates below 69 dBa noise level.





Туре	kW	A	В	С	D	E	F	G
LT3	0.4	498	290	240	420	184	170	Ø 11
LT4	1.1	475	265	290	420	225	185	Ø 11
LT5	1.5	665	395	340	375	260		Ø 11
LT6	3.4	685	430	390	425	290		Ø 11
2xLT6	6.8	650	430	390	400			



Vacuum receivers

Labotek Vacuum Receivers type SVR are supplied in sizes from 1.5 litres up to 200 litres.

The SVR range is made in stainless steel grade AISI

Receivers are modular and allow users to change configuration as the requirements changes.

This receiver is among the most flexible available on the market. Level control in receiver is controlled via bottom flap magnet read switch, optionally the receivers may be equipped with high level sensor. The receivers have numerous filter types to select from, such as cartridges, coarse wire screens and others, enabling the receiver to adapt into almost any conveying application.

Part no.	Description	Litres	A (mm)	B (mm)
220135	SVR 1,5	1.5	180	329
204564	SVR 4	4	275	555
204565	SVR 8	8	275	610
204566	SVR 16	16	340	670
204583	SVR 26	26	340	790
204593	SVR 50	50	340	1100
206825	SVR 50 / Ø 400	50	420	917
204627	SVR 75	75	420	1284
204628	SVR 100	100	420	1404
204629	SVR 150	150	600	1287
204630	SVR 200	200	600	1512

Options

The Micro-Scan control is prepared for a number of options:

Pos.	Description	Part no.
1	Warning lamp (fitted on top of control)	Standard
2	Warning lamp 24 V (with 10 m cable for remote location)	203578
	Local On/Off at production machine	204898

Filter options

There are several filter cleaning options for the Micro-Scan, such as dust cyclone, self-purifying filter and powder filter with compressed air filter cleaning.

Pos.	Description	Α	В	С	Part no.
	Cyclone LT3-LT4, Ø 38	459	259	140	208989
3	Dust cyclone, 3 L, Ø 50	1117	861	325	204568
3	Dust cyclone, 10 L, Ø 50	1117	861	325	204539
3	Dust cyclone, 20 L, Ø 50	1117	861	325	204567
4	Self purifying filter Ø 50	1840	1375	763	208804
5	Pipe cleaning valve Ø 38				203459
5	Pipe cleaning valve Ø 50				203178
5	Pipe cleaning valve Ø 65				203184
6	Manifold 2 vacuum valves				208968
6	Manifold 4 vacuum valves				208969



SVR 75-200 L & SVR 50 / Ø 400

SVR 75-200 L

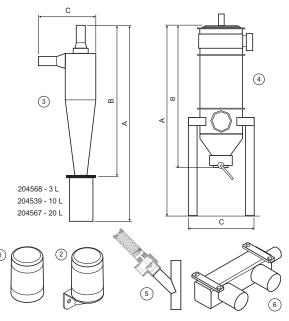


Mounting pattern SVR 1.5-50 L

Vacuum receiver SVR 1.5-50 L



Self purifying filter



Labotek



3 years warranty

Labotek offers 3 years warranty
- excluding wear parts

Labotek A/S

Stroebjergvej 29 DK-3600 Frederikssund

+45 4821 8411 info@labotek.dk www.labotek.com

Representive